Punchbowl Hobby Centre Pty. Ltd.

545 Chapel Road, Bankstown, N.S.W. Australia 2200 Telephone: (02) 709 5082

"N" GAUGE EMD GP7 & GP9



FEATURES:

SMOOTH KATO DRIVE

ROADNAMES

AVAILABLE DECEMBER

ALSO:

HO GAUGE ATLAS ALCO R S 1 WILL ALSO BE AVAILABLE IN DECEMBER

ROADNAMES:

- UNDECORATED
- NEW YORK CENTRAL
- SANTA FE

THESE LOCO'S WILL FEATURE FRICTION BEARING AND ROLLER BEARING TRUCKS IN UNDECORATED ONLY




20% OFF CAMPBELLS BUILDING KITS

(Cash or Postal Note only)

ONLY AT








MAIN LINE

NATIONAL MODEL RAILROAD ASSOCIATION - AUSTRALASIAN REGION OCTOBER, NOVEMBER, DECEMBER 1987 VOLUME 4 NUMBER 4

REGISTERED BY AUSTRALIA POST PUBLICATION # NBH 7190

SEASONS GREETINGS


TO ALL OUR HEMBERS AND THEIR FAMILIES



Punchbowl Hobby Centre Pty. Ltd.

545 Chapel Road, Bankstown, N.S.W. Australia 2200 Telephone: (02) 709 5082

"N" GAUGE EMD GP7 & GP9



FEATURES:

SMOOTH KATO DRIVE

ROADNAMES

AVAILABLE DECEMBER



ALSO:

HO GAUGE ATLAS ALCO R S 1 WILL ALSO BE AVAILABLE IN DECEMBER

ROADNAMES:

- UNDECORATED
- NEW YORK CENTRAL
- SANTA FE

THESE LOCO'S WILL FEATURE FRICTION BEARING AND ROLLER BEARING TRUCKS IN UNDECORATED ONLY



20% OFF CAMPBELLS BUILDING KITS

(Cash or Postal Note only) ONLY AT

PUNCHBOWL HOBBY CENTRE

MAIN LINE

NATIONAL MODEL RAILROAD ASSOCIATION - AUSTRALASIAN REGION

VOLUME 4 NUMBER 4


OCTOBER, NOVEMBER, DECEMBER 1987

REGISTERED BY AUSTRALIA POST

PUBLICATION # NBH 7190



TO ALL OUR MEMBERS



FROM THE PRESIDENT

1988 Convention

The 1988 Convention is to be held on the weekend of 21 and 22 May 1988 (when else!) again at Macquarie University.

We plan to provide plenty of clinics, films, demonstrations, bring and buy stall (or silent auction) plus new layouts to visit.

So reserve that weekend now. You won't be disappointed.

1990 Convention

We have accepted a bid from the New Zealand Division for the 1990 Annual General Meeting to be held in Auckland at Easter in conjunction with the N.Z. Association of Model Railway Clubs Convention.

New Zealand is renowned for its top modelling, not only of NZ prototype where Sn32 is very popular, but of North American railroading. Those of us who have been there can subscribe to the locals excellent hospitality and modelling skills.

This will be a trip to remember. So start saving now to take the family for a great Convention and vacation. Remember, the trans-Tasman air fare is currently less than the Sydney - Adelaide - Sydney I hope many of us can go and if we have enough numbers perhaps there could be group travel discounts available.

Module Standards

The Board meeting in Eugene finally accepted the proposal of the Engineering Department to submit module standards to the membership for approval. They have been a long time coming but at last consenus has been reached on a very complicated

The May 1988 Ballot will include voting on adopting the module standards and I highly recommend you exercise your vote according to your views. The proposed standards will be included with other matters to be voted on in the January, 1988 Bulletin but ${\bf I}$ have an advance copy and will be pleased to forward a photo-copy upon receipt of a letter of phone call.

In the meantime, those of you considering building a module or two would be wise to view the proposal so that future interchange with other modules would be

Membership Listing

This issue currently has a listing of all current financial members as well as those who have Tapsed. If you believe your membership expiry date needs review please contact Jack MacMicking at the address or 'phone number on page 2. Jack will be pleased

Office Bearers

May 1988 will see another election held for offices of President, Vice-President, Secretary, Treasurer and each of the five Divisional directors.

must step down as President under the Constitution, having served the maximum two-term tenure. However, as Immediate Past-President, will have a role on the Executive for the next two

Please give some thought now to running for a position. It really is fun being involved and helping others. And holding an official position can qualify you for an Achievement Certificate under the Master Model Railroader program.

. Inhn Saxon

_AUSTRALASIAN REGION DIRECTORU

President & Trustee John Saxon 37 Beatrice Street Clontarf 2093 (02) 949 4767

Director - Division I (Queensland) Ian Venables (07) 378 3647

Acheivement Program & Membership Register

6/1 Throsby Way (046) 26 5665

Vice-President Bruce Lovett 26 Blaxland Road West Killara 2071 (02) 498 4659

Director - Division II (NSW & ACT) Peter Weller-Lewis 7 Aberfoyle Street 33 Hayley Crescent Kenmore 4069 Queanbeyan 2620 (062) 97 7479

Membership

Jack MacMicking 247 Eastern Valley Way Ambarvale 2560 Middle Cove 2068 (02) 958 5988

Garry Wheatley 3 Acacia Place (02) 604 9192

> Director - Division III (Victoria & Tasmania) Graeme Nitz 20 Alpha Street (03) 857 6959

Membership

Chris Hitchins P.O. Box 11-223 Manners Street Wellington N.Z.

Kevin Brown 33 Tobruk Street Greystanes 2145 St. Marys 2760

Director - Division IV (SA. WA, & NT) Ray(Barney) Brownbill 12 Signet Street North Balwyn 3104 Hallet Cove 5158 (08) 381 4866

16 Wisteria Crescent Cherrybrook (02) 875 2135

MainLine Editor & Tape Slide Despatcher Bill Cooper 2 Mason Avenue Cheltenham 2119 (02) 86 1724

Director - Division V (New Zealand) Keith Oman 15 Paterson Street Hamilton (71) 79 945

MAIN LINE is the official journal of the Australasian Region of the National Model Railroad Association, Inc. It is published four times per year in approximately February, May, August and November.

Articles, letters, members classified advertisements and club notices are solicited from the membership and are considered to be donated free for the benefit of the hobby. They should be forwarded to the Editor at the address shown in the Directory on this page.

Paid advertising is welcomed. Current rates payable in advance are \$110 for a full page for four issues, \$60 for a half page and \$30 for a quarter page.



BILL'S BUMBLINGS

TUESDAY NIGHT, T'WAS LARRY

by Bill Cooper

Late July last, a fascinating 10-day stay with 'plane-nut friends in northern Indiana was spiced by several train experiences. Tuesday night, t'was Larry.

John Saxon had kindly provided some local area telephone numbers. The first two calls drew blanks (it was Convention time). No. 3 was a Larry Lewis of St. Anne, Illinois, about 60 miles west of Bass Lake, my temporary home. Larry was in and, yes, we could get together on Tuesday next at 6 pm.

So at about 6.15, I drove my host's Chevy Celebrity station wagon (Canadian-built) past the St. Anne nameboard, running a bit late following a hobby shop crawl in Lafayette, IN. By good fortune, I was held up at a grade crossing. 2 BN GP's, 30 grain hoppers and a bay window caboose rolled through. The conductor waved.

I drove on, to Larry's classic two-storey wood house, looking forward to talking about and running a few trains. Then off to an early night, as there were plans to fly downstate the following day. No way! Larry, a retired Ag. machinery expert, had organised a 7 layout tour, extending to South Chicago, 50 miles north! We were already late, so we set off promptly in Larry's Chevy ute, (sorry, Pickup, made in Japan).

Eventually we saw six layouts, all in basements except for Larry's loft location. They ranged from good to excellent.

Palmer Kloster (who had produced some tape-slide clinics) was away, but he had arranged for Larry to show his Ocker friend his layout - a gesture typical of the generosity and hospitality shown that evening - and, indeed, throughout my month-long US visit. Palmer's layout was a clasic 50's style - very nostalgic, recalling the pages of MR of the period. There was also a separate trolley line, set up to be exhibited.

Lee Gustafsen's magnificent On3 line stood high in that night's memories. EIGHT West Side Lumber brass Shays, real silky runners, churned through grand 1/48 scenery, 2' high pines and all.

We were soon consuming coffee and cake in Howard Yawn's commodious home, surrounded by what seemed like several days production of Irv. Ahearn's factory.

Then, way down the road was Jim Kubajaks great little HO line. Of pre-war, backwoods style, this point-to-point scheduled operation (using a fast-time clock) just oozed atmosphere. It ran well, too, using Roundhouse kit-built locos with This and the next original open frame motors. layout, of Jim Nilles, featured exquisite kit and scratch-built structures. More coffee. hospitality, modelling modesty and quiet generosity. As we left Jim Nilles - it was pretty late by this time - he slipped me a rare valuable structure kit 'to remember the US by...' Incidently, Jim worked until recently for Electromotive who seem to be wilting a little under the GE onslaught.

Many miles and many hours after leaving St. Anne, we eventually regained it, rounding off a truly memorable night of conviviality, with a look over Larry's layout and timplate collection.

I arrived back at Bass lake at 4.30 a.m., once again being lucky (?) enough to be caught at a grade crossing by a grain train. There seems to be more rail traffic at night than during the day. Needless to say, we postponed the flight 'til the day after.

SOMETHING DIFFERENT

This issue includes some copy kindly provided by our British prototype contemporary, the BRMA's 'CLEARING HOUSE' - ideas here are truly International. Malcolm Furlow for one has used similar techniques. Recommended reading.

STOP PRESS

Some new (to AUST) tape slide clinics have arrived recently. Subjects include:

Several excellent layout tours; a Dean Freitag eye-opener on Freight car bashing and , of course , our usual collection. Full listing next issue.

Tape Slide Despatcher #784

MEMBERSHIP LISTING *

AUSTRALASIAN REGION MEMBERSHIP LIST - SEP 87

Name	Street	Town	State	Postcode	Country	Renewal
Australian Model Craft Co	P 0 Box 118	Albury	NSV	2640		89/07/01
Australian Model Railway Assn	c/o 3 Augusta Street		NSW	2135		92/05/01
Mr J Bailey	11 Charlton Street	Pearce	ACT	2607		92/03/01
Mr J Baker	125 Old Northern Road	Baulkham Hills	NSW	2153		88/02/01
Mr R A Ball	15 Jersey Street	Balwyn	VIC	3103		88/01/01
Mr M E Bartlett	30 Nullaburra Road	Newport	NSW	2106		87/08/01
Mr B D J Bates	P 0 Box 10-400	Te Rapa	Hamilton		New Zealand	88/01/01
Mr R Bennell	Lot 1, D'Aguilar Hwy		QLD	4510	1122 2222112	87/08/01
Mr B & Benson		Sunnybank Hills		4109		88/05/01
Mr R J Benson	12 Russell Avenue	Winston Hills	NSW	2153		87/02/01
Mr 6 Berg		Castlecrag	NSW	2068		90/02/01
Mr A E Berkavicius		Scarborough	VA	6019		91/06/01
	14 Arthur Street	Toowoomba		4350		88/01/01
Mr & Berry			QLD			
Mr R V Bloomfield	PO Box 226	Batemans Bay	NSU	2536		88/01/01
Brisbane N Scale Club		Carindale	QLD	4152		87/10/01
Mr C Brettle	48 Mosely Avenue	South Penrith	NSU	2750		88/02/01
Mr G S Brown		Wagga Wagga	MSV	2650		88/04/01
Mr K & Brown	33 Tobruk Street	St Marys	NSW	2760		87/05/01
Mr R Brownbill	12 Signet Street	Hallett Cove	SA	5158		92/04/01
Mr P H Burrows	175 Pretoria Parade	Hornsby	MSW	2077		87/12/01
Mr M Carney	7 Roosevelt Street	Sefton	NSV	2162		87/10/01
Mr E G Carter	33 Cronulla Drive	Redwood Park	SA	5097		90/08/01
Mr R M Clyne	P 0 Box 533	Boronia	VIC	3155		88/04/01
Camberra Model Railway Club	138 Nemerang Crescent	Varamanga	ACT	2511		88/09/01
Mr R R Cole	3 Teddington Road	Hampton	VIC	3188		88/04/01
Mr ₩ G Cooper	2 Mason Avenue	Cheltenham	NSU	2119		87/09/01
Mr V R Craigue	26 Thurman Park	Everett	MA	02149	USA	88/08/01
Mr A S Cross	15 Renown Avenue	Oatley	MS#	2223		87/05/01
Mr J N Crus	58 Bottlebrush Drive	Mt Pleasant	HSA	2750		87/12/01
Or D A Cutcliffe	20 The Comenarra Parkway	West Pymble	HSW	2073		89/08/01
Mr R Dall	7 Murchison Avenue	Vermont South	VIC	3133		87/08/01
Mr L Davis	4 Great Western Highway	Prospect	NSU	2149		87/07/01
Mr M deHavilland	6 Immarna Place	Dundas	MSW	2117		99/99/99
Mr A deLisle	P O Box 33836	Takapuna	Auckland		New Zealand	
Mr J L Diamond	19 Albemarle Avenue	Rose Bay	NSW	2029		87/08/01
Mr P Dix	72 Fitzroy Avenue	Hamilton			New Zealand	87/02/01
Mr R A Dunn	323 Yampire Avenue	Paraburdo	₩A	6754		88/05/01
Mr A Earp	108 Church Street	Nevcastle	NSU	2300		87/02/01
Mr G R Farnsworth	10 Dianella Place	South Kingswood	NSU	2760		88/01/01
Mr R V Ferguson	8 Berrys Head Road	Narara	NSV	2250		87/10/01
Mr D Fine	6/5 Elliott Road	Claremont	W A	6010		88/06/01
Mr M S Finlay		Highton	VIC	3216		87/08/01
	8 Kennedy Grove		MSA			88/09/01
Mr J C J Fitzpatrick	9 Augusta Street	Strathfield		2135		
Mr V A Fletcher	40 Perry Avenue	Springwood	NS V	2777		87/06/01
Mr I W Forsyth	14 Willow Tree Avenue	Emu Plains	NSW	2750	11.0.1	88/02/01
Mr C A Forter	801 Twin Diamond Road	Roswell	New Mexico	88201	USA	91/10/01
Mr J Fotheringham	4 Clucas Road	Regents Park	NSV	2143		90/12/01
Mr J R Franklin	11 Rosemont Avenue	Caulfield	VIC	3161		98/05/01
Mr G Fraser	9 Penrith Court	Eltham	VIC	3095		90/06/01
Mr J D Gemmell	20 Linksview Avenue	Penrith	NS ¥	2750		87/06/01
Mr F 6 Gill	P O Box 155	Baulkham Hills	NSW	2153		90/05/01
Mrs J Gill	P O Box 155	Baulkham Hills	NSA	2153		90/05/01
Mr D J Goddard	311 Eddy Avenue	Mount Helen	VIC	3350		87/11/01
Mr M Gottliebsen	P O Box 205	Boronia	VIC	3155		87/09/01
Mr P M Grace	127 Orakei Road	Remuera	Auckland	5	New Zealand	87/06/01

AUSTRALASIAN REGION MEMBERSHIP LIST - SEP 87

Name	Street	Town	State	Postcode	Country	Renewal
Mr P L Grant	47 Forest Park Road	Upwey	VIC	3158		87/08/01
Mr & J Hall	11 Cherrybrook Road	West Pennant Hills	NSW	2120		87/10/01
Mr T Halliburton	35 Hillcrest Avenue	₩inston Hills	NSW	2153		88/08/01
Mr M Hallinan	PO Box 1045	Newcastle	NSV	2300		87/12/01
Mr R E J Harris	5 Sandstrom Grove	Feilding			New Zealand	96/02/01
Mr R B Harriss	14 Mookara Place	Caringbah	NSW	2229		87/01/01
Mrs L Harriss	14 Mookara Place	Caringbah	NSV	2229		87/01/01
Mr R Hart	19 Parmal Avenue	Padstow	NSW	2211		88/07/01
Mr C R Hartmann	P 0 Box 486	Derby	VA	6728		87/11/01
Mr T J Hastings	17 Ross Street	Epping	NSV	2121		87/03/01
Mr D F Hicks	2 Mujar Place	Winmalee	NSU	2777		88/01/01
Mr C Hitchins	P 0 Box 11-223	Manners Street	Wellington		New Zealand	89/03/01
Mr P T Hobbs	2/611 Manukau Road	Auckland 3			New Zealand	88/05/01
Mr E Hodgkinson	11 Grantham Street	Hamilton			New Zealand	88/07/01
Mr E Hodgson	246 Quarry Road	Denistone East	NSV	2112	Mes Tegrand	88/01/01
Mr D K Howard	P 0 Box 2040	Florence	OR	97439-0133	USA	88/08/01
Mr I B Howarth	6 Treetops Crescent	Port Macquarie	NSA	2444	von	91/02/01
Mr R M Hughes	9 Kathleen Avenue	Castle Hill	NSU	2154		87/05/01
Mr R L Hunt	82 Thomas Street	Edgeworth	H S W	2285		88/06/01
Mr D Jacobs	5 Hillary Street	Vest Pymble	MSA	2073		87/01/01
Mr T & James	P 0 Box 853	Chatswood	N S ¥	2067		88/06/01
Mr P M Jenkinson	PO Box 341	Armadale	VIC	3143		87/02/01
Mr R Johnes	46 Palmgrove Road	Avalon Beach	NSV	2107		87/12/01
Mr I Jones	10 Kingsley Avenue	Vermont	VIC	3133		88/05/01
Mr W E Kerr	6PO Box 3947	Sydney	NCA ATA	2001		88/03/01
Mr D Kiddell	26 Prosper Street	Rozelle	NSV	2039		88/04/01
Mr C S King	49 Westley Street	Ferntree Gully	VIC	3156		
Mr 6 Klimpsch	69 Annesley Street	Leichhardt	NS#	2040		87/09/01
Mr P A Knife	P O Box 797	Campbelltown	NSW	2560		87/12/01
Mrs K M Knife	P O Box 797		NSV	2560		90/04/01
Mr S R Knotts	2911 Blue Ridge Avenue	Campbelltown Wheaton		73 0 V	11 C A	90/09/01
Mr R Kranz	29 Tindal Road	Enfield	Maryland SA	5085	USA	87/09/01
Mr K Learned	8 Paterson Road		NSW	2776		87/09/01
Mr J Lebsanft	13 Tarakan Street	Springwood	QLD	4670		87/11/01
Hr J C Lee	3/153 Voniora Road	Bundaberg	NSW	2221		87/11/01
Mr V K Leitch	P O Box 205	Hurstville South Mermaid Beach	QLD			88/03/01
Mr J D Lock	135 Headland Road		N S W	4218		90/10/01
Mr B E Lovett		Dee Why		2099		88/01/01
Mr I Macfarlane	26 Blaxland Road	West Killara	NSW	2071		87/11/01
Mr J MacMicking	36 James Street	Curtin	ACT	2605		87/08/01
-	247 Eastern Valley Way	Middle Cove	NSU	2068		88/06/01
Mrs S J MacMicking Mr J A H Marshall	247 Eastern Valley Way	Middle Cove	NSV	2068		88/04/01
Mr D R McAdam	RMB 6338	Terang	VIC	3264		88/09/01
Mr J McClure	179 Harbour Road	Port Ohope	117.0	0104	New Zealand	87/08/01
CARL CONTRACTOR OF THE PARTY OF	19 Brynmawr Road	Camberwell	VIC	3124		88/02/01
Mr R J McGowan	"Wraubanlea"	Maraylya	N S W	2765		88/01/01
Mr A McKenna	7 Max Court	Noble Park	VIC	3174		90/11/01
Mr J McLaren	39 Jones Crescent	Rosanna	VIC	3084		90/01/01
Mr L McLean	P 0 Box 2	Garden Island	N S W	2000		88/06/01
Mr K C McPherson	21 Crossley Close	Melba	ACT	2615		87/06/01
Mr B Meynell	P 0 Box 1250	Cairns	QLD	4870		90/05/01
Mr C S Michel	P O Box 93	Concord	NSW	2137		98/11/01
Mr 6 Middlemiss	22 Davey Avenue	Jannali	NSW	2226		87/07/01
Mr H Molenkamp	94 Pakington Street	St Kilda	VIC	3182		88/02/01
Mr B Moore	101 Fullager Road	Wentworthville	N S W	2145		87/10/01
Mr T 6 Moore	5 Callistemon Close	Epping	NSW	2121		90/09/01

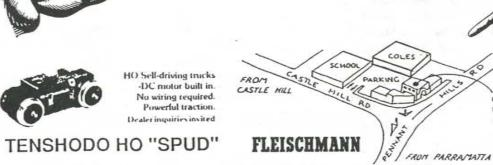
AUSTRALASIAN REGION MEMBERSHIP LIST - SEP 87

Name	Street	Town	State	Postcode	Country	Renewal
Mrs D Moore	101 Fullager Road	Wentworthville	N S W	2145		87/10/01
Mr B Moosman	P 0 Box 10-285	Wellington			New Zealand	87/08/01
Mr P M Morrow	9 Kelly Close	Baulkham Hills	NSU	2153		88/03/01
Mr D R Moss	86 Kidderminster Drive	Vantirna	VIC	3152		88/04/01
Mr J M Munroe	P 0 Box 381	Dandenong	VIC	3175		87/08/01
Mr R R Musolino	3 Dennis Street	Colac	VIC	3250		38/09/01
Mr L Nagy	4 Elgin Place	∀inston Hills	NSV	2153		87/12/01
Mr K J Neate	3 Moore Street	Oak Flats	NSW	2529		87/12/01
Mr J Nelson	13 Springhill Road	Dunedin			New Zealand	88/06/01
Mr R A Nelson	36 St Michael Terrace	Mt Pleasant	WA	6153		88/07/01
Mr B G Nickless	121 Newham Drive	Penrith	NSW	2750		87/06/01
Mr G Nitz	20 Alpha Street	North Balwyn	VIC	3104		90/10/01
Mr & Norwood	271 Vardys Road	Blacktown	NSU	2148		88/01/01
Mr G Nott	22 Iona Avenue	North Rocks	NSU	2151		87/10/01
Mr S F O'Brien	138 Nemerang Crescent	Varamanga	ACT	2611		88/01/01
Mr 6 Odgers	- 111 Tompson Road	Panania	MSW	2213		87/12/01
Mr E H Oliver	5 Porters Road	Kenthurst	NSV	2156		88/01/01
Mr K Oman	15 Patterson Street	Hamilton	MA	2130	New Zealand	88/07/01
mr k Opie Mr L M Opie	92 Pirie Street	Adelaide	SA	5000	lack Teatainn	87/05/01
Ar K N Oxenbould			VIC	3136		87/08/01
CO DESCRIPTION PROCESS	13 St Johns Avenue P O Box 790766	Croydon San Antonio	TX	78279-0766	USA	99/99/99
Mr N Oxhandler					von	91/10/01
Mr D Parker	38 Curvers Drive	Mount Riverview	MSA	2774		
Mr J Parker	34 Strickland Street	Bass Hill	MS#	2197		87/12/01
Mr R Parr	85 Lamonerie Street	Toongabbie	NSV	2146		88/01/01
Mr J Patterson	545 Chapel Road	Bankstown	N S V	2200		87/10/01
Mr G Paxon	416 Hong Street	Alice Springs	NT	5750		88/04/01
Mr F Persson	17 Bromley Street	Canley Vale	NSW	2166		90/05/01
Mr H Fettigrev	21 Redmond Street	Kev	VIC	3101		87/02/01
Prospect Model Railway Club	c/o 6 Nott	22 Iona Avenue	North Rocks	2151	N S V	87/02/01
Mr D L Powell	c/o Post Office	Walgett	NSW	2832		88/07/01
Mr P Raymond	63 Sprent Street	Narrabundah	ACT	2604		87/07/01
Mr K H Remington	81 Dawson Street	Fairfield	NSW	2165		87/12/01
Mr P E Richie	28 Ascot Street South	Ballarat	AIC	3350		90/05/01
Mr C K Riley	16 Wisteria Crescent	Cherrybrook	MSA	2120		91/05/01
Mr A Roker	P O Box 5055	Mt Maunganui			New Zealand	87/12/01
Mr R Roth	1 The Crescent	Helensburgh	HSF	2508		88/07/01
Mr T T Ruediger	PMB 44	Ceduna	SA	5690		87/08/01
Mr 6 Saint	49 Caldwell Parade	Yagoona	MSV	2199		87/10/01
Mr H Saxon	203/8 New Cameron Street	Edgecliff	MCA	2027		87/11/01
Mr J F Saxon	37 Beatrice Street	Clontarf	NSW	2093		99/99/99
Mrs T Saxon	37 Beatrice Street	Clontarf	NSU	2093		90/05/01
Mr B P Scott	16/82 Hunter Street	Hornsby	NSU	2077		87/02/01
Mr T Scott .	P 0 Box 881	Potts Point	NS¥	2011		87/05/01
Mr G B Shields	94 Insoll Avenue	Fairfield, Hamilton			New Zealand	88/08/01
Mr R Shoup	13120 Bellevue Street	Silver Spring	MD	20904	USA	89/06/01
Mr J Singuefield	51 Wardrop Street	Mackay	QLD	4740		90/02/01
Mr F R Smith	14 Jennifer Street	Evanston Park	SA	5116		88/05/01
Mr R Smith	26 Peel Road	Baulkham Hills	NSV	2153		87/09/01
Mr S Smith	174 Fullers Road	Chatswood	NSW	2067		87/06/01
Sydney Model Railway Socy	c/o 15 Reno⊮n Avenue	Oatley	NSW	2223		88/05/01
Mr R & Snook	21 Centenary Street	Seaford	VIC	3198		88/04/01
Mr 6 Southam	239 Malton Road	North Epping	NSW	2121		87/12/01
Mr K J Spackman	15/159 Epping Road	Marsfield	NSU	2122		88/01/01
Mr T Stewart	l Narambi Close	Berowra Heights	NSU	2082		87/12/01
*** AACAG! P	t was agon props	neinala lietaira	HAM	TVVI	New Zealand	01111111

Name	Street	Town	State		Country	Renewal	
Mr J Treacy	34 Cambridge Street	Rockhampton				93/11/01	
Mr J B Trelease	7 Milton Avenue	Fullarton	SA	5063		87/11/01	
Mr B 6 Treloar	P O Box 191, Nash's Rd	Portland	VIC	3305		88/04/01	
Mr T J S Triplow	1 Sean Court					90/08/01	
Mr V D Turnbull	5 Melrose Street	Epping	NSW	2121		87/02/01	
Mr I Venables						88/03/01	
Mr R Ventura	101 Dandelion Drive	Rowville	VIC	3178		88/04/01	
Mr J Wadsworth	10/20-24 Donald Road	Queanbeyan	NSU	2620		88/01/01	
Mr D J Wallace	12 Meares Road					88/05/01	
Mr R Walter	c/o The Kings School	Parramatta	NSU	2150		87/12/01	
Mr D Watkins		Villawood		2163		87/11/01	
Mr P M Webb	448 Elizabeth Street	Surry Hills	NSW	2010		87/12/01	
Hr R Webber	7 Correa Avenue	Cheltenham	VIC	3192		90/05/01	
Mr C J Welch	P 0 Box 76					87/02/01	
Mr P A Weller-Lewis	2 Hayley Close	Queanbeyan	NSU	2620		87/02/01	
Mr J Westphal	70 Alexandra Street					87/08/01	
Mr 6 Wheatley	3 Acacia Place		NSW			88/07/01	
Mr R A Wheeler	8 Reynolds Place					88/05/01	
Mr M 6 ∀hiting	22 Simpson Street					90/05/01	
Mr J L A Whittenbury	84 Blamey Street					88/04/01	
Mr R J Williams	P O Box 207	Moorcolbark	VIC	3138		87/08/01	
Mr C A Wilson	30 Wylie Street					87/10/01	
Mr D C Wishart	P O Box 1	Mount Macedon				99/99/99	
Mr L B Woodley	16 Massey Avenue	Lower Hutt			New Zealand		
Mr W H Wormald	P 0 Box 28	Croydon Park	NSW	2133		88/02/01	
Mr R T Young	109 Elder Street					87/02/01	
Mr S J Yourn	19 McGregor Avenue		VIC	3193		87/09/01	

NORTHSIDE HOBBIES

NORTHSIDE HOBBIES in new, larger premises at West Pennant Hills.



ORTHSIDE HOBBIES

- jmc con-cor
- marklin mini-club •
- Flying Zoo kato Enlarged Australian Section •


THORBYS ARCADE, 562 PENNANT HILLS RD., WEST PENNANT HILLS ,2120. TEL.: (02) 875 4487 MAILORDER, LAYBY WELCOME [CONT.]

NORTHSIDE HOBBIES

LIST OF UNFINANCIAL MEMBERS FROM 1986

Name	Street	Town	State	Postcode	Country
Mr V C Brice	37 Gilbert Street	Hackett	ACT	2602	
Mr M T Brodie	6 Hill Street	East Bentleigh	VIC	3165	
Mr R Casey	8/25 Gloucester Road	Hurstville	NSW	2220	
Mr M K Cowley	l Harrison Court	Magill	SA	5072	
Mr K Critchley	6 Emperor Place	Kenthurst	NSW	2154	
Mr T Doran	31 Vanbanna Avenue	6reensborough	VIC	3088	
Mr S V Eaton	12 Marchant Avenue	Reservoir	VIC	3073	
Mr D Ellett	4277 19th Place SW	Naples	Florida	33999	USA
Mr V Ellis	37 Lyle Street	Bacchus Marsh	VIC	3340	
Mr M J Ford	108 Cherlynne Crescent	Kilsyth	VIC	3137	
Mr I Fredericks	63 Victoria Street	Lewisham	NS₩	2049	
Mr D J Hinde	110 Blackman Parade	Unanderra	NSU	2526	
Mr 6 D Hopkins	7 Booralie Road	Terry Hills	NS₩	2084	
Mr 6 Hunt	20 Jennings Street	Alexandria	NSW	2015	
`Mr P Jensen	IBM Aust Ltd/P O Box 400	Pennant Hills	NSU	2120	Attn: Mr R Rob FC32
Mr P J Knife	5 Eden Avenue	Turramurra South	NS¥	2074	Ann
Mr N J Kollwyn	1/2 Hainsworth Street	Vestmead	NSW	2145	6035
Mr R Macfarlane	36 James Street	Curtin	ACT	2605	4 (0)
Mr M V Maloney	4/716 Darling Street	Ballarat	VIC	3350	1-2. TO
Ar H J Manley	P 0 Box 22	Forest Hill	QLD	4342 2	01411111
Mr 8 Marstaeller	79 Beverley Hill Street	Moorooka	QLO	4105	WISCON ST
Mr R Mason	3 Lae Place	Glenfield	NSU	2167	W COLL
Mr K McCarron	55 Pank Parade	Blacktown	NSW	2148	Mr. C.
Hr V K McLeod	12 Lowanna Street	Belrose	NSW	2085	WWW
Mr 8 Moore	29 Robert Molyneux Avenue	Endeavour Hills	VIC	3802	04
MARMA	P 0 Box 41746	Casuarina	NT	5792	Don't forget
Mr 6 J Neill	769 Princes Highway	Springvale	VIC	3171	n't forge
Mr B Norton	548 Kalamunda Road	Maida Vale	₩ A	6057	to renew your
Mr K J O'Shea	1448 Shakespeare Street	Karratha	¥A	6714	
Mr I Powles	24 Anthony Street	Blacktown	NSU	2148	to rein chip!
Puffing Billy Models	11 Dunoon Street	Mooroolbark	VIC	3138	to renew membership!
Mr S P Reynolds	18 Hulani Street	Budgewoi	NSU	2262	mein
Mr N Scantlebury	5 Ironbark Drive	Lower Templestowe	VIC	3107	
Mr B C Seddon	17 Debron Avenue	Remuera, Auckland 5			New Zealand
Or S Sloggett	6 Eaglemont Crescent	Campbelltown	MCM	2560	
Mr P Van Mourik	6 The Highway	Up#sk	VIC	3158	
Mr E W H Ward	13 Loveanius Street	Silkstone	QLD	4304	

Count:



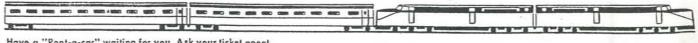
Have you sent in your dues?

Take it easy

NORTHSIDE


tomix

COMFORTABLE, CONVENIENT AND SAFE



Have a "Rent-a-car" waiting for you. Ask your ticket agent.





For more information contact

JUNCTION HOBBIES

SPECIALISING IN MODEL RAILWAYS

P.O. BOX 86. CHESTER HILL, N.S.W. 2162

JUNCTION HOBBIES

SPECIALISING IN MODEL RAILWAYS

MAIL ORDER SERVICE

P.O. Box 86, Chester Hill. N.S.W. 2162 phone (02)608 1645

LARGE range of detail parts stocked. Range includes the following manufacturers:

DETAIL ASSOCIATES, DÉTAILS WEST, PRECISION SCALE CO, UTAH PACIFIC,

CARY LOCOMOTIVE WORKS, P.F.M., CAL SCALE, RIO GRANDE MODELS, MV

PRODUCTS, GRANDT LINE.

latest BEV-BEL Loco releases;

F-7A (single headlight)-WESTERN MARYLAND - fireball scheme \$62.50 F-7A (single headlight)-SEABOARD SYSTEM - \$62.50 SW1500(SW7) - LEHIGH VALLEY - \$62.50 STEWART HOBBIES - AS16 - READING, UNDEC- \$75.00 STEWART HOBBIES -AS616 - UNION PACIFIC- \$85.00 F.R.P. -FRONT RUNNER CARS-2 per pk-UNDEC \$14.95 KADEE No.5 COUPLERS \$4.95 per pack 10 PACK of KADEE 5 COUPLERS \$45.00 CHAMPION DECAL COMPANY No.88 Catalogue \$3.95 CENTRAL VALLEY 1601 Fences pkg \$6.95 CENTRAL VALLEY 1602 Steps & Ladders pkg \$6.95 \$3.95 (just released) CENTRAL VALLEY 1000 Underframe 3 per pk \$6.95 (new) CON COR -Fuel Foiler, ATSF- 4 car pack \$28.50 (2 end cars, 2 cntre) CON COR -Fuel Foiler, ATSF- 3 car pack \$24.75(3 centre cars)

NEW ITEMS ARRIVING SOON WEAVER O SCALE RS3 LOCO various roads \$340.00 FRONT RANGE PRODUCTS GP9 Loco.

CARY LOCOMOTIVE WORKS GP9, GP18.metal shell\$33.95 (now in stock)

VIDEO TAPES--- over 20 different tapes to choose from, write for details.

Postage information Orders under \$50.00 add 10%. excess refunded. Purochases over \$50.00 post free. Insurance extra.

EUGENE 1987

11

Having attended the 50th Anniversary Convention in Milwaukee, we were unsure whether the Eugene occasions would measure up.

We needn't have worried. What Eugene lacked in Milwaukee's experience and well oiled organisation, helped along by the links with Kalmbach and Walthers, Eugene made up for it with enthusiasm and determination for the attendees to have a great time.

And great time we did have! As did Bob Benson and Bill Kerr from Sydney and Paul Hobbs and three others of his Kiwi friends. The largest contingent from Down Under for some time.

Having travelled by car with our San Francisco friends Rich and Ann Dunn up the California, Oregon and Washington coastlines to Vancouver; across to Vancouver Island and the Canadian capital Victoria and three days in the San Juan Islands in Puget Sound, we were ready to stop a while when we were deposited on Saturday at Carl and Joyce Henson's home in Eugene (Carl and Joyce had stayed with us in Australia three years ago when we first met them).

Bob and Bill were already there, as such is U.S. hospitality Carl had insisted they stay when Bob had earlier telephoned Carl at my suggestion to obtain some local accommodation recommendations.


However, after only one night we were off to the Hilton, the Convention Hotel, where the first of many NMRA meetings were to be held that night.

Over dinner at the Restored Oregon Electric station (now a nostalgic up-market restaurant utilising ex dining cars and cabooses) I was informed that the rooms on the other side of the hotel actually overlooked the SP main line and the Eugene depot. So, at 11.30 p.m., Toni who had just finished fully unpacking after ten days on the road, couldn't believe we had to move then and there upstairs! So pack again, then unpack again and finally to bed at 1.30 a.m.! (We were speaking again by next morning).

The Convention itself is reported in the October and November Bulletins so I wont't elaborate. I just know that with having to complete my slide/movie clinic on Trains Down Under at the hotel, a further $2\frac{1}{2}$ days of meetings (Were we having FUN?) and three presentations of my clinic, there was a lot I missed. What I did see however, made it all worthwhile.

Then by Coast Starlight overnight (sitting up) to Oakland where after a couple more days with Rich and Ann in San Francisco it was back home for a days rest before back to work for a holiday!

This was my sixth visit to the U.S. and probably our last for many years as our dollar just doesn't go far enough now. However the Pacific Northwest is one sector we must just do again some day. I'm sure Bob and Bill would agree.





TYPICALLY ENGLISH No. 6

by T.Square, & the editor.

The term, 'Z FACTOR' has been excellently defined as:

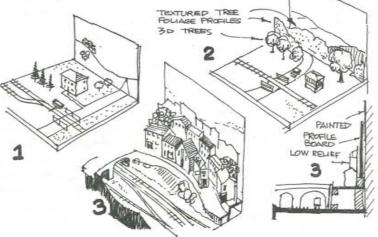
'The factor by which compromise needs to be made in the height or slope of items in a model railway scene or diorama when one part of the scene joins another further into the background.

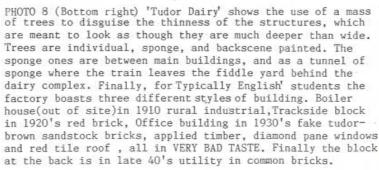
I believe that one of the greatest benefits of modelling British is the way in which historical, economic and social circumstances have often conspired to squash complex railway track layouts into confined situations. In some cases, even once spacious situations have been overwhelmed by development, mostly Victorian, of the immediate surroundings. The modeller who dares to use the Z factor bravely, albeit wisely, risks the piling on of praise for his efforts by an admiring public far beyond what he may feel, in his heart of hearts, his mere modelling skills deserve.

I first saw this term used in a most engaging article in MRN about fifteen years ago, and I will not try to find in case I try to copy it! I recall that the writer said something about X and Y co-ordinates representing width and depth, but having to find another more misterious letter than H for a more misterious interpretation of height. The sketches below illustrate three aspects:

1. Z factor = zilch. Ignore

 Flat to flat scene. Needs skill, and is often impossible. IE straight line of road across board to scene.
 Rising ground or buildings. DISCUSS!






' Z FACTOR

There can be no doubt that rising ground offers the easiest ways of creating the illusion of depth - for an artist! But the addition of buildings, at some point at least, is essential to act out the drama. We relate to the scale, period and function of buildings by door sizes, roofs, chimneys.

Photo 1 shows the regimented rows of structures at Dartmouth in Devon. Easy to fit into 15cm depth but needing 60cm or more in height to do justice to it. The bottom row could be to scale and detailed but, say, 50cm deep (4mm scale, by the way) the next row in relief but shallow with some

detail and reduced scale, about HO. The next row drawn and coloured flat on profile board. The last row painted on the backscene. Few scenes would be as regulated as the actual Dartmouth but this a good example to set out the general principles. Kings wear, just across the harbour, (photos 2-4) offers more scope which is just as well as that is where the trains are!


There are a host of things to notice here. See how the Royal Dart Hotel (not much change in 35 years— between 2 and 3/4) wraps cosily around the station buildings— and no right angles. Look at the road to the right which leads down to the car ferry ramp. It bends sharply to the left and the view up the hill is blocked by the wrap around three story buildings. This is the ideal way of dealing with any road that crosses the baseboard from front to back, whether for a level crossing, bridge or station forecourt. Joined buildings help, as it is the squashed ends that tend to give the lie to the relief model. The projecting building on the right at Kingswear is



another way of hiding the telltale end.


It is pretty clear where the inspiration for the background of the Editor's fictitious 'Porlock Quay' came from. (Photo 5) The mockup background of Bilteezis and plain card profiles was set up to 'set the scene' ten years ahead of all the projected scratchbuilt buildings! 'Worthy Wood' behind the real location rises the first 500' at 45° and makes for a backscene with a great Z Factor.


Luccombe, on the other hand (photos 6/7), half way up the vale from Porlock is not in a dramatic location by the sea but in 'rolling' landscape up the vale. Z factor in this case depends on trees and low relief buildings. Photos 6 and 7 show how it's done, angled to show the disguising of the building ends with trees, and full frontal. As the road over the bridge points at the pub it veers sharply to the left, narrowing to next to nothing, the single story estate agents (always near the station!) hiding this, and then the larger building to the left hides the fact that the road goes nowhere! The bulk of this one was a bit of a worry. A study



of the locality reveals that Luccombe (whose population without the railway was a mere 250) was the centre of the Whortleberry Industry, run by hard-up farmers' wives. Who knows but that a railway would have built it up to the status where a new (1930's) 'Whortleberry Co-operative' HQ could happen.









SYDNEY MEETINGS

AUGUST

On the 4th May, Peter Webb decided that, after being without a layout for quite some time, he needed a new railroad empire. It was designed on the 5th May and construction started on the layout with a difference, on the 6th.

A goal had also been set as he "volunteered" to have the August meeting at his home, a mere three months away!

And achieve it he did with four and a half minutes to spare on Saturday, 15th August, 1987.

Twenty two members assembled at Peter's home in beautiful downtown Surry Hills to celebrate the opening of the Southern Pacific Railroad, Webb Division in HO scale.

The layout is a walk-in, "U" shaped, single track design occupying an area of 16' 0" x 8' 0".

From a through station and yard in the center of the "U", heading East, the track dives into a mountain climing up to a high level station and yard, crossing over the lower track, down the back behind the main yard, crossing over the West end of the yard, then down grade around a curve, finally joining up with the West end of the main yard, a run of approximately 70 feet.

Track and points used are Peco code 100 nickel silver.

Nothing different about the layout, you say. But there is, for the baseboard level is 5' 0" high!

Peter was a little short of room, so he built the layout at this height to accomodate his workshop underneath. Works well as you don't have to walk far to test locos or rolling stock you have just built.

Scenery is well under way with about 25% finished to date. The buildings on the layout, which included everything from a small freight house to a mine, are all scratch built. These were salvaged from Peter's previous layout.

A variety of steam hauled passenger and freight trains were run during the afternoon and being at almost eye level, they took on a whole new perspective, particularly in the sceniced areas.

Peter would be interested in seeing the results of the many photos taken during the afternoon.

During the delicious afternoon tea, John Saxon spoke briefly on the Eugene Convention and had much pleasure in presenting a special award he collected at Eugene, to Bill Cooper, Editor of our Main Line magazine.

One of the members asked Peter about the rock castings he used on the layout, so we all trooped downstairs where our host gave a practical impromptu demonstration on making rock castings in plaster using aluminium foil as a mould.

15

Then more train running and photo taking until the last guest was pushed out the door screaming about 7 o'clock.

Thanks Peter for a most enjoyable and informative afternoon.

The N.M.R.A., Australasian Region, have been accused, wrongly of course, of being one eyed regarding our preference for modelling, that is, American prototype.

This was definitely put to rest when 20 members assembled at DELEC (Diesel Electric) Workshop, Enfield, on Saturday, 19th September,

Our host for the day was Ray Pilgrim, Chief Locomotive Inspector at Delec, who was also our guide.

Because of the number involved, Ray broke us up into two groups, the first tour starting at 2.30 p.m. and finishing at 3.45 p.m. A quick cup of coffee then off with the second group, finally finishing about 5.30 p.m.

We saw everything to do with servicing, refueling, repairing and stabling the diesel electric and pure electric locos due to Ray's thoroughness.

Being a Saturday, which is a relatively quiet day, there were, as Kevin Brown put it, "wall to wall diesels", with others arriving during the afternoon for servicing.

Classes spotted were 422, 44, 45, 46, 48, 73, 80, 82 and even X.200 rail tractor, a dimunitive four wheel shunter built in railway workshops from leftover steam loco parts. The four wheel chassis was made from the leading bogie off a 57 class 4-8-2! There were also two Victorian diesels in the yard.

What was also interesting was that many of the older diesels were painted in different colour schemes. For example, I spotted three different colour schemes on a number of 44 class.

The weather was kind to us for during the week there had been some rain, then wind, which cleared the smog leaving a clean, cloudless sky, with a temperature of 23 C. Absolutely ideal photography weather. Mr. Fuji and Mr. Kodak benefitted that day as well as our members.

We finally had to leave as it was becoming hard to see in the

The only sad point about the afternoon was that we didn't get a ride! Well, maybe next time.

Our thanks to Ray Pilgrim for a most enjoyable afternoon and also Kevin Brown who organised the inspections with Ray.

OCTOBER

It might have been the weather (it was fine and warm), or the Bring and Buy table, or the invitations issued at the Liverpool Exhibition, or the prospect of seeing only Great Northern running, or the chance to see this BIG layout again, whatever the reason, 37 members and visitors turned up at Kevin Brown's home on Saturday, 10th October, 1987.

At one stage, we thought of calling the police to direct the traffic!

The many hours of work put into the layout and scenery by Kevin and a number of our members was certainly justified by the excellent attendance.

Several times I saw Kevin standing there with his mouth open as more and more members arrived and greeted him, then drooled over the layout.

To say the Bring and Buy table was a success was the understatement of the year! Two tables groaned with the weight of locos, rolling stock, track, buildings and books displayed, with items and money changing hands at a rapid pace.

Apart from the layout, the highlight of the afternoon would have to be the "afternoon tea" presided over by Chef Bob Benson assisted by Laurence Nagy. Bob brought along his gas barbecue and cooked sausages, which were downed with bread and butter and lashings of tomato sauce. Cake and coffee rounded out the feast. Well done Bob and Laurence.

The Vice President welcomed 4 new members, Andrew Jordan, Scott Manson, Keith Pittman and Glenn Stevens. A very warm welcome was also extended to our 6 visitors. Jack MacMicking was kept busy handing out membership forms.

While all this was going on, there was some spectacular running on the layout with long passenger and freight trains hauled by Great Northern steam and diesel locos. At one stage, I couldn't see the layout as the spectators were standing shoulder to shoulder. And this is a big layout!

I believe one member stayed so late that he finally rang his wife, who said he could stay a little longer provided he brought home a barbecued chicken for dinner!

Kevin, on behalf of all who attended, thank you for a GREAT (NORTHERN) afternoon.



Bruce Lovett

LIVERPOOL MODEL RAILROAD EXHIBITION

3RD - 5TH OCTOBER, 1987

The Australasian Region erected a stand at this year's exhibition, the main purpose being to extol the virtues of the N.M.R.A. and enrol new members.

Our stand occupied an area 10' 0'' square and consisted of 6' 0'' high beige coloured partitions, three N.M.R.A. signs and an operating HO gauge layout.

On the screens were displayed an excellent range of black and white and coloured photographs of Australian and American trains, plus some beautiful photos of the late John Kiddell's layout.

There were also posters inviting the modelling public to join our association together with samples of The Bulletin and Main Line magazines, mounted logos and an N.M.R.A. Data Pack.

The HO gauge 6' 0" \times 4' 0" layout was the one we used last year, but this time it was finished on both sides. It was in operation for the three days and provided enjoyment for the public and the operators!

Lighting to brighten the stand was provided by four Port-a-floods, the layout having its own fluorescent unit.

Judging by the number of people who stopped to look and talk, the stand was very successful, both from the public and staff view.

Four new members were actually signed up at the exhibition, while dozens of application forms were handed out to interested people. Hopefully they will bear fruit.

The stand would not have been possible except for help from the following members:-

Ray Walter, Laurence Nagy, Bob Benson, Peter Burrows, Sowerby Smith, Gary Norwood, Kevin Brown, Garry Wheatley, Richard Roth, Warren Wormald, Roger Johnes, Brian Nickless, John and Toni Saxon, for staffing the stand.

Special thanks are due to:-

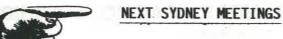
Peter Webb for the loan of his photos.

Ray Walter for the loan of his photos and mounting all of the photos on white cardborad.

Jack MacMicking for transporting all the gear to and from Liverpool, also setting up and dismantling.

A final thanks is due to Shirley MacMicking and Eva Lovett for their understanding in the weeks leading up to the exhibition.

Bruce Lovett



19-20

9 January - Colin Brettle

48 Mosely Avenue, Sth Penrith (047) 33 3362

13 February -

North West Pacific Group

427 Cabramatta Rd. Cabramatta (02) 608 1645

19 March

Sowerby Smith

174 Fullers Rd. Chatswood (02) 411 5726

9 April

Gordon Farnsworth

10 Dianella Place, South Kingswood

(047) 36 2922

21 May

Convention, Macquarie University

All (except Convention) from 2.00 pm. Please 'phone to confirm your attendance if possible.

DEADLINE FOR CONTRIBUTIONS

Contributions in the form of articles, tips, drawings, etc, are welcome from all members. All material for publication MUST be submitted to the Editor for consideration by the first of February, May, August or November. All items received will be acknowledged upon receipt.*

GOLDEN SPIKE AWARD

The Golden Spike Award was recently introduced under the NMRA Achievement Program to honour those members whose layouts, whilst not yet ready for participation in the Master Model Railroader award, nevertheless are of a standard worthy of receiving NMRA recognition.

Qualification is easy and the rules are set out below. An attractively coloured certificate suitable for framing is awarded.

One Golden Spike Award has been presented by the Region to date and others are under consideration. However, there are many more members who we know would be qualified if they apply.

So write to Phil Knife, the Regional Achievement Program Chairman at P.O. Box 797, Campbelltown, NSW 2560 for the appropriate form. Or phone me on (02) 949 4767 Evenings and I will be happy to assist.

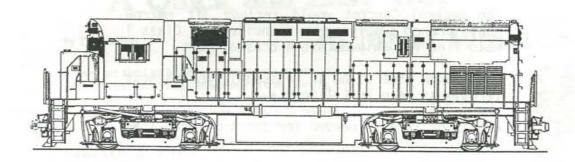
1988 CONVENTION

It's on again! Keep the weekend of 21 & 22 May, 1988 free for another great event in Australasian model railroading.

Saturday 21 May will be again at Macquarie University for clinics, hobby shop, silent auction, movies, videos, slides and our model competition. Then on to dinner with our friends at a local restaurant.

Sunday will be either layout touring with a chance for visitors to Sydney to see some of our local scenery. Or there may be an event of even greater interest! Watch the next issue for details.

So remember! Be there on 21 & 22 May, 1988 for the Rails Down Under Convention.



VALE BILL CLARKE

We were saddened by the recent sudden death of our ex-Canadian member, Bill Clarke.

Bill had been a member for only a short time, being one of those many modellers who keep their many talents to themselves until accidentally they find others on a similar wavelength with whom to enjoy the hobby.

Bill was a technical illustrator and the previous issue of Main Line sported examples of Bill's work on pages 14 and 15. Also, there will never be a conclusion to Bill's article commencing on page 10.

I should also mention that Bill also was a Calligrapher and those of us who have recently received Merit Awards will long treasure his handiwork.

Bruce Lovett and I were two of many friends and relatives who attended the service for Bill. It was evident from the Eulogy that many people had lost a good friend, talented in many fields.

WIN A MEMBERSHIP

Here is your chance to win a years membership of the National and Region or the Region itself by having FUN designing a layout for our New Zealand member Chris Hitchins.

Chris has kindly offered to donate the cost of TWO National/Regional memberships (\$A40 each) and TWO Regional memberships (\$A7 each) for the best four designs for his new layout. The Rules are set out below.

Be in it! Closing dates are 31 January, 1988 to P.O. Box 529, Epping 2121 or 29 February, 1988 to Chris at P.O. Box 11-223, Wellington, NZ. The Judges (Chris) decision will be final!

1. Concept: To design a layout, following no specific prototype, but located in Nth California during 1940-'50's.

The general Concept would include 3ft narrow gauge branch supplying merchandise to a Class 1 main line for shipment to a coastal port.

The branch line to be in reasonably mountainous terrain as seen in California.

Provision is also needed for short 30 inch tram bush railway, through forested areas.

Generally around the walls, not too much track and maybe a central mountainous peninsula.

2. Running Requirements: Design to enable "club" running plus individual operation by one Mainline to be capable of handling large articulated locos - Y6's, with continuous running as needed and lengthy trains. Several small towns with switching needed, together with a moderate terminus and hold over tracks.

The branch line needs interest and mountains to serve timber/minerals! Switch backs, steep grades etc ok.

- 3. Layout Design: Room Sizes 4.5m wide, 9m long, height 2.4m. One corner needs space without any layout 2.5m along width & 2m along long wall. There are no windows. No duck unders acceptable.
- 4. Prizes: lst & 2nd one years subscription to NMRA & Australasian Region, 3rd & 4th one years subscription to Australasian Region.



WELCOME NEW MEMBERS

D. Powell, Walgett 2832; G. Stevens, Narraweena 2099, H0; S. Mason, Dundas 2117, H0; T. Shenton, South Yarra 3141, H0; A. Jordan, Cooma 2630, H0; G. Hilley, Miller 2168, H0n3; G. Coventry, Beacon Hill 2100, H0; Brisbane M.R.C. (A.M.R.A. Qld), Sunnybank 4109 H0, N; R. Shanks, Earlwood 2206, H0; Canberra M.R.C., Waramanga 2611, O,H0,N; I. Martin, Hurlstone Park 2193, O, H0; M. Finley, Highton 3216, H0; J. Marshall, Terang 3264, Sn3 $\frac{1}{2}$; D. Howard, Florence U.S.A.; R. Musolino, Colac 3250, H0; J. Fitzpatrick, Strathfield 2135, H0; G. Larmour, Yagoona 2199, H0.



A Quick and Easy Way

by Tom Stolte

To Make Windows

Ever get tired of building a depot or a station and having to put the wrong size window in it and having it not to scale? Well, here's an easy way of doing it.

I model in HO scale and here are the supplies and tools you need: Evergreen styrene .020 thick; Northeastern Scale Lumber, 2 x 2s, and 2 x 6s; tweezers; X-acto knife; and a NWSL "Chopper."

Take the Evergreen styrene and cut a piece of the size of 2" by 3". Then cut another piece the same size. Measure your window just to the inside of the sash and cut the styrene that size. My windows measured 2½' by 7' HO scale. Now glue the two styrene pieces back to back leaving room in the middle for the width of the window. (See photo 1) Save the middle pieces of styrene for later use to make windows. Be sure to glue a piece of styrene the width of your window to the top of your jig.

Now cut some 2 x 2s exactly the width of your windows. You will need 5 for the window sash and pane. Mine were cut 2½ scale feet. Now take one and glue at the top. Next one on each side, one down the middle, and one at the bottom. Let dry. You will need two of these for your window frame. When dry, these will pop out using your X-acto knife. The reason for using styrene as your jig is that Elmers glue will not stick to it.

Now take the small pieces of styrene you saved from the width and length of the window (see photo 2) and take your scale wood, 2 x 6s, cut to length, and build around the piece for your window frame, two down the side and one on top.

Take the second piece of small styrene cut to the size of your window (see photo 3) and butt it against your window sash so you can put your second window sash in. This gives your window the 3D inset look. You can glue your window shut or open, whichever you like.

In photo 4 you can see what your final window looks like. Be sure to trim off the excess wood so your window is square. When finished your window will have 13 pieces of wood in it and will be to scale. If you weather your window frames, be sure to stain them first before your put them together.

This jig will work for different sizes of windows but you will have to make a new one for the different widths

All that remains is to put in clear styrene for the glass. Have fun!




Photo 1

Photo 2

21




Photo 3

Photo 4

NEW ZEALAND RAILROAD


MODELLERS TOUR, EASTER 1988

The New Zealand Association of Model Railway Clubs biennial convention will be held in Christchurch at Easter, 1/4 April 1988.

In conjunction with this event, a tour of New Zealand especially for railway modellers has been arranged. The emphasis will be on The tour will provide a unique opportunity for modellers from overseas to see the very best layouts which New Zealand has to offer, meet the leading personalities in the hobby, ride on NZR trains and preserved steam lines, and also visit the country's spectacular tourist resorts.

Layouts will feature predominantly NZR modelling of Sn3½ (HO gauge track) and 9mm (O gauge) scales, as most of the scratch and kit-building is based on NZR (3'6" gauge) prototype, but British and American prototype layouts will also be visited. The tour will accommodate a maximum of forty persons and at present, there are limited vacancies.

For enquiries, contact NZ Tourist & Publicity Department, 256 Lambton Quay, Wellington, NZ telephone 728 860.



FOR SALE

The following HO gauge equipment is either brand new or test run

Rivarossi Locos 2 only 4-6-4 streamlined Santa Fe Blue Goose		* 05 00	
Z only 4-0-4 StreamIlled Salita re blue 60086	-	\$95.00	eacn
Coaches			
Rivarossi			
1 only 1930 R.P.O. car 72'0" New York Central	-	\$15.00	
1 only 1920 Baggage - R.P.O. car New Haven		\$15.00	
1 only Observation Santa Fe Blue Goose (smooth side)	-	\$15.00	
3 only Roomettes Santa Fe Blue Goose (smooth side)	-	\$15.00	each
Con Cor			
2 only Dome Cars Southern Pacific, silver (corr. sides)	-	\$15.00	each
1 only Day Coach Southern Pacific, silver (corr. sides)	-	\$15.00	
1 only Dome Car Santa Fe, silver (corr. sides)	-	\$15.00	
2 only Slumber Coaches Santa Fe, silver (corr. sides)	-	\$15.00	each
Athern			
1 only R.P.O. Southern Pacific Daylight (corr. sides)	-	\$10.00	
1 only Dome Car Santa Fe, silver (corr. sides)		\$11.00	
1 only Baggage New York Central, silver (corr. sides)	_	\$11.00	
2 only Heavy Weight Southern Pacific, green	-	\$11.00	each

CASULA HOBBIES

ACKNOWLEDGED EXPERTS IN

AUSTRALIAN PROTOTYPE MODELLING

But you should know!

We also have a strong interest in

AMERICAN MODELS


Call in or phone Joe, Col or Laurie and talk over your modelling or material supply problems.

We carry an interesting stock of proprietary and kit loso and rolling stock, with a sprinkling of narrow gauge.

MONDAY TO FRIDAY 9 to 5.30 (Thurs. 9 pm) SATURDAY 9 to 1 pm

245 Northumberland Street. Liverpool NSW 2170

602 8640




TRAINS, BOATS, PLANES, R/C, TOYS

* * ALWAYS PLENTY OF SPECIALS * *

TOYMAN IMPORTS PTY LTD

TOY & HOBBY WAREHOUSE 76 RAILWAY ST YENNORA NSW 2161 (AT THE RAILWAY) Ph 02 632 5002



AUSTRALIAN RAILWAY HISTORICAL SOCIETY



ARHS SALES

431 Elizabeth Street., Surry Hills NSW

(PO Box E129, St. James, NSW 2000)

* * *

For the best and cheapest range of domestic and internationa railway books, magazines and bric-a-brac. We also carry stoc on other transport modes. A large SAE secures a current list

Monday to Friday - 1200 to 1830 Saturday - 0900 to 1600

Telephone (02)212 1201